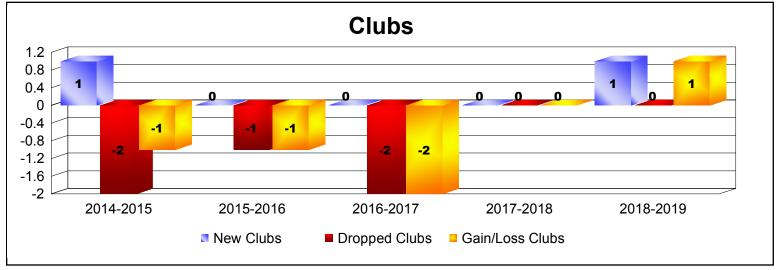
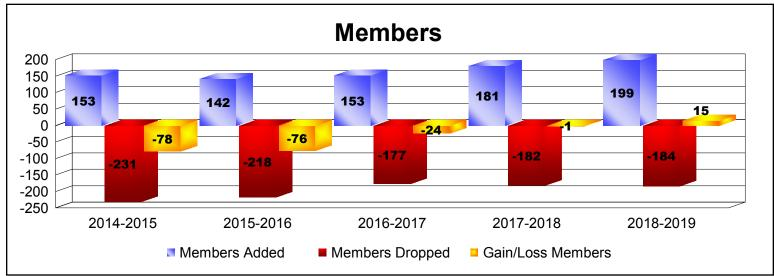
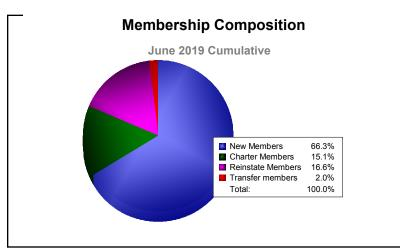
District 19 G

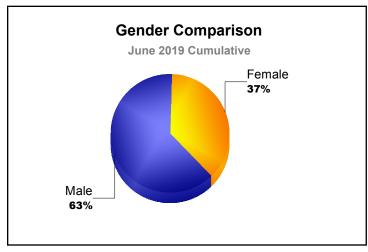
As of June 2019 Cumulative

Year	New Clubs	Dropped Clubs	Gain/ Loss Clubs	New Members	Charter Members	Reinstate Members	Transfer Members	Total Member Added	Total Members Dropped	Gain/ Loss Members
2014-2015	1	-2	-1	100	22	7	24	153	-231	-78
2015-2016	0	-1	-1	114	2	3	23	142	-218	-76
2016-2017	0	-2	-2	115	2	10	26	153	-177	-24
2017-2018	0	0	0	165	1	6	9	181	-182	-1
2018-2019	1	0	1	132	30	33	4	199	-184	15
Average	0	-1	-1	125	11	12	17	166	-198	-33









MBR0065 Page 1 of 1 10/3/2019 3:06:59PM